Create a CloudCME® Account



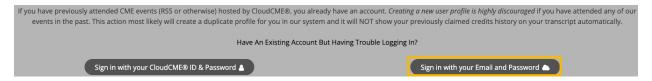
Instructions to create a CloudCME® account are below.

Via computer

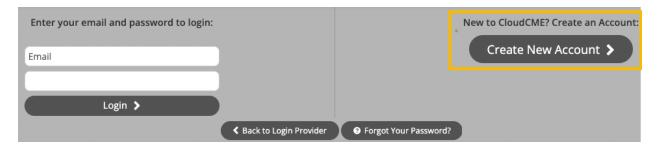
Step 1: Go to https://nmhs.cloud-cme.com/default. Click **Sign In**.



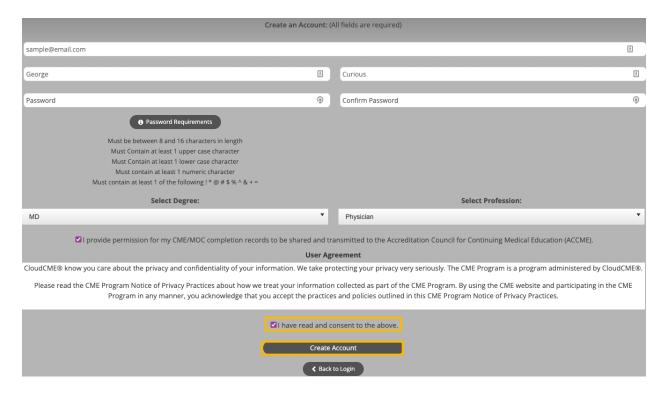
Step 2: Click the Sign in with your Email and Password button.



Step 3: Click the Create New Account button.



Step 4: Enter your information and check the **User Agreement** checkbox at the bottom. All fields are required. Click the **Create Account** button.



NOTE: The email and password you use when logging into a computer will be the same when logging into the CloudCME® mobile app.